



## Centre for Gender Studies and Development, National Institute of Rural Development and Panchayati Raj

"Formation of an e-repository on Gender Responsive Governance (GRG)"

Data and Statistics



Data		Summary	Contributor	URL
1.	Composition/Al	The data refers to	Ministry of	https://data.gov.in/catalog/compositionallocation-seats-
	location of	details on Number of	Statistics and	rajya-sabha
	Seats in the	All members, Number	Programme	
	Rajya Sabha -	of Women members	Implementatio	Published on Data Portal: March 10, 2016
	India 2000-	and Percentage	n	
	2015	women member in		Reference URL:
		Rajya Sabha in		http://mospi.nic.in/Mospi_New/upload/SYB
		Composition/Allocatio		
		n of Seats in the		
		Rajya Sabha.		
2.	State wise	The data refers to	Ministry of	https://data.gov.in/resources/compositionallocation-
	Composition &	details on Number of	Statistics and	seats-rajya-sabha-states-upto-2013
	Allocation Of	All members, Number	Programme	
	Seats in The	of Women members	Implementatio	
	Rajya Sabha	and Percentage	n	
	2011	women member in		
		Rajya Sabha in		
		Composition/Allocatio		
		n of Seats in the		





<u> </u>				
		Rajya Sabha.		
3.	Statewise	The data refers to	Ministry of	https://data.gov.in/resources/compositionallocation-
	Composition &	details on Number of	Statistics and	seats-rajya-sabha-states-upto-2013
	Allocation Of	All members, Number	Programme	
	Seats in The	of Women members	Implementatio	
	Rajya Sabha	and Percentage	n	
	2013	women member in		
		Rajya Sabha in		
		Composition/Allocatio		
		n of Seats in the		
		Rajya Sabha.		
4.	Statewise	The data refers to	Ministry of	https://data.gov.in/catalog/compositionallocation-seats-
	Composition &	details on Number of	Statistics and	rajya-sabha
	Allocation of	All members, Number	Programme	
	Seats in the	of Women members	Implementatio	Published on Data Portal: March 10, 2016
	Rajya Sabha	and Percentage	n	
	2015	women member in		Reference URL:
		Rajya Sabha in		http://mospi.nic.in/Mospi_New/upload/SYB
		Composition/Allocatio		
		n of Seats in the		
		Rajya Sabha.		
5.	Women's	The data indicates	Ministry of	https://data.gov.in/catalog/women-participation-election





<b>N-1</b>				
	Participation In	about all state-wise	Statistics and	lok-sabha-house-people
	Election to The	details on women's	Programme	
	Lok Sabha	participation in	Implementatio	Published on Data Portal: September 08, 2015
	(House of	election to the Lok	n	
	people) 2009	Sabha (House of		
		People) including the		
		number of		
		constituencies,		
		electors and votes		
		polled.		
6.	Women's	The data indicates	Ministry of	https://data.gov.in/catalog/women-participation-election-
	Participation In	about all state-wise	Statistics and	lok-sabha-house-people
	Election to The	details on women's	Programme	
	Lok Sabha	participation in	Implementatio	Published on Data Portal: September 08, 2015
	(House of	election to the Lok	n	
	people) 2014	Sabha (House of		
		People) including the		
		number of		
		constituencies,		
		electors and votes		
		polled.		





<b>~</b> _				
7.	Women and	This	Ministry of	http://mospi.nic.in/sites/default/files/reports_and_public
	Men in India-	Chapter presents a	Statistics and	ation/statistical_publication/social_statistics/WM17Chap
	2017	comparison of the	Programme	ter7.pdf
	International	status of women and	Implementatio	
	Comparison of	men in respect of	n	
	Gender	some important		
	Indicators	indicators with	http://mospi.ni	
		various blocks of	c.in/publicatio	
		countries such as	n/women-and-	
		SAARC Countries,	men-india-	
		BRICS Countries and	2017	
		major		
		developed countries		
		of the World.		
		The Indicators		
		discussed in this		
		chapter are:- 7.1.		
		Population and Sex		
		Ratio in few selected		
		Countries		
		7.2. Life Expectancy		
		of Selected Countries		





at Birth and at age 60 7.3. Marriage Indicators of Selected Countries 7.4. Fertility and Mortality related Statistics for Selected Countries 7.5. Status of Maternity Leave Benefits of selected Nations 7.6. Literacy Rates of Youth & Adult and Gender Parity Index 7.7. Enrolment Ratios for various sectors of Education 7.8. Share of Female in Enrolment & Teaching 7.9. Labour Force





RDP	PR <b>J</b>			
		Participation Rate by sex 7.10. Women in National Parliaments 7.11. Maternal Mortality Ratio per 100,000 live births		
	8. Women and	This chapter focuses	Ministry of	http://mospi.nic.in/sites/default/files/reports_and_public
	Men in India-	on following	Statistics and	ation/statistical_publication/social_statistics/WM17Chap
	2017	parameters:	Programme	ter5.pdf
	Participation in	5.1. Representation	Implementatio	
	Decision	of Women in the	n	
	Making	Central Council of		
		Ministers	http://mospi.ni	
		5.2. Number of	c.in/publicatio	
		Electors and	n/women-and-	
		Percentage Voting in	men-india-	
		Various General	2017	
		Elections		
		5.3. Persons		
		Contesting and		
		Elected in Various		





Lok Sabha Elections 5.4. Women Voters Turnout for General Election – 2014 5.5. Women participation in 16thLok Sabha 5.6. Participation of in State women Assemblies 5.7. Women Judges Supreme in Court/High Courts 5.8. Women in All India and Central Group A Services 5.9. Women intake in various all India central Group B & C services 5.10. Women representatives in



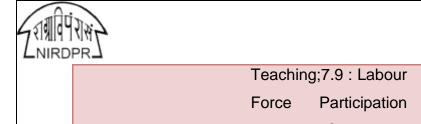


'R <b>_</b>				
		Panchayati Raj		
		Institutions (PRIs)		
9.	Women and	This Chapter has	Ministry of	http://mospi.nic.in/sites/default/files/reports_and_public
	Men in India-	attempted to present	Statistics and	ation/statistical_publication/social_statistics/WM16Chap
	2016	a comparison of the	Programme	ter7.pdf
	International	status of women and	Implementatio	
	Gender	men in respect of	n	
	Perspective of	some important		
	Development	indicators with	Women &	
	Indicators	nations of interest,	Men In India -	
		primarily the SAARC	2016	
		Nations, BRICS		
		Nations and major	http://mospi.ni	
		developed nations of	c.in/publicatio	
		the World. The	n/women-and-	
		Indicators discussed	men-india-	
		here are,	2016	
		7.1 : Population and		
		Sex Ratio in few		
		selected		
		Countries;7.2 : Life		





Expectancy of Selected Countries at Birth, at age 60;7.3 : Marriage Indicators of Selected Countries;7.4 : Fertility and related Mortality Statistics for **Selected Countries** 7.5 : Status of Maternity Leave Benefits of selected Nations;7.6 : Sexwise Literacy Rates of Youth & Adult and Gender Parity Index;7.7 : Enrolment Ratios for various sectors of Education;7.8 : Share of Female in Enrolment &





RD	PR <b>J</b>			and one cm
		Teaching;7.9 : Labour		
		Force Participation		
		Rate by Sex;7.10 :		
		Proportion of seats		
		held by women in		
		national parliament		
	10. Women and	Participation in	Ministry of	http://mospi.nic.in/sites/default/files/reports_and_public
	Men in India-	decision-making	Statistics and	ation/statistical_publication/social_statistics/WM16Chap
	2016	plays an important	Programme	ter5.pdf
	Participation in	role in empowerment	Implementatio	
	Decision	of women. This	n	
	Making	chapter focuses on		
		following parameters:	Women &	
		5.1: Representation	Men In India –	
		of Women in the	2016	
		Central Council of		
		Ministers;5.2:	http://mospi.ni	
		Number of Electors	c.in/publicatio	
		and Percentage	n/women-and-	
		Voting in Various	men-india-	
		General	2016	
	L			





Elections;5.3:

Number of Persons
Contesting and
-
Elected in Various
Lok Sabha
Elections;5.4: State-
wise Turnout of
Women Voters for
General Election –
2014;5.5: State-wise
Women participation
in 16th Lok
Sabha;5.6:
Participation of
women in State
Assemblies
5.7: Women Judges
in Supreme
Court/High Courts;
5.8: Women in All
India and Central
Group 'A' Services;





5.9:	Status of		
represen	tation of		
women i	n Panchayati		
Raj Instit	utions (PRIs)		
11. Women and This	chapter	Ministry of	http://www.mospi.gov.in/sites/default/files/reports_and_
Men in India describes	s the main	Statistics and	publication/statistical_publication/social_statistics/Highli
2015 highlights	s related to	Programme	ght.pdf
Highlights populatio	n, health,	Implementatio	
literacy	and	n	
education	n, economic		
participat	ion, decision	Women &	
making	and	Men In India -	· · · · · · · · · · · · · · · · · · ·
discusse	s key	2015	
obstacles	s to women's	http://www.mo	
developn	nent as well	spi.gov.in/publ	
internatio	nal gender	ication/women	
perspecti	ve on	-and-men-	
indicators	š.	india-2015	
12. Women and This		Ministry of	http://www.mospi.gov.in/sites/default/files/reports_and_
Men in India- Chapter	presents a	Statistics and	publication/statistical_publication/social_statistics/Chapt





2015	comparison of the	Programme	er_7.pdf
International	status of women and	Implementatio	
Gender	men in respect of	n	
Perspective of	some important		
Development	indicators with	Women &	
Indicators	various blocks of	Men In India –	
	countries such as	2015	
	SAARC Countries,	http://www.mo	
	BRICS Countries and	spi.gov.in/publ	
	major	ication/women	
	developed countries	-and-men-	
	of the World.	india-2015	
	The Indicators		
	discussed in this		
	chapter are:- 7.1.		
	Population and Sex		
	Ratio in few selected		
	Countries		
	7.2. Life Expectancy		
	of Selected Countries		
	at Birth and at age 60		
	7.3. Marriage		





Indicators of Selected Countries 7.4. Fertility and Mortality related Statistics for Selected Countries 7.5. Status of Maternity Leave Benefits of selected Nations 7.6. Literacy Rates of Youth & Adult and Gender Parity Index 7.7. Enrolment Ratios for various sectors of Education 7.8. Share of Female Enrolment in & Teaching 7.9. Participation of adult women in economic activity

	NA PR			WON United Nations In and the En	IN THE SECTION OF THE
[		7.10. Women's share			
		of legislators, senior			
		officials and			
		managers in selected			
		countries			
	13. Women and	This chapter focuses	Ministry of	http://www.mospi.gov.in/sites/default/files/reports_and_	
	Men in India-	on following	Statistics and	publication/statistical_publication/social_statistics/Chapt	
	2015	parameters:	Programme	er_5.pdf	
	Participation in	5.1. Representation	Implementatio		
	Decision	of Women in the	n		
	Making	Central Council of			
		Ministers	Women &		
		5.2. Number of	Men In India -		
		Electors and	2015		
		Percentage Voting in			
		Various General	http://www.mo		
		Elections	spi.gov.in/publ		
		5.3. Persons	ication/women		
		Contesting and	-and-men-		
		Elected in Various	india-2015		
		Lok Sabha Elections			





5.4. Statewise turnout of Women Voters for General Election -2014 5.5. Statewise Women participation in 16thLok Sabha 5.6. Different Age Groups of Members of Parliament 5.7 : Occupational & Educational Background of Member of 16th Parliament 5.8 : Participation of State women in Assemblies 5.9 : State-wise Elected SC, ST and Women Representatives in Panchayats



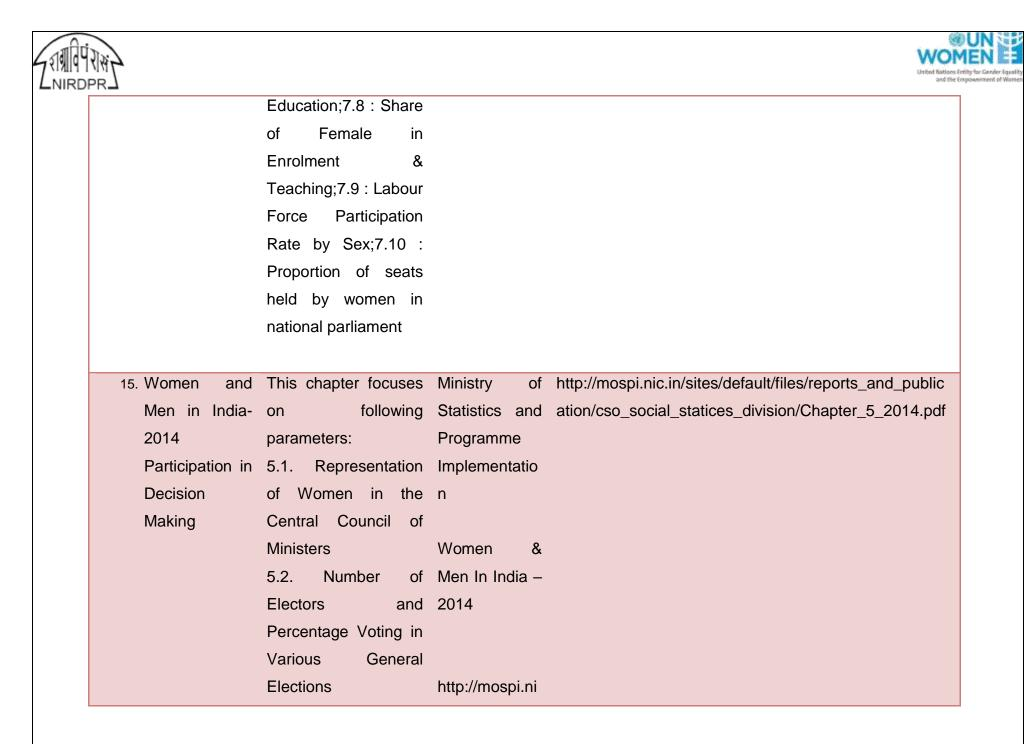


		5.10 : Women		
		Judges in Supreme		
		Court/High Courts		
		5.11 : Women in All		
		India and Central		
		Group A Services		
	14. Women and	This Chapter has	Ministry of http://mospi.nic.in/sites/default/files/reports_	_and_public
	Men in India-	attempted to present	Statistics and ation/cso_social_statices_division/Chapter_	_7_2014.pdf
	2014	a comparison of the	Programme	
	International	status of women and	Implementatio	
	Gender	men in respect of	n	
	Perspective of	some important		
	Development	indicators with	Women &	
	Indicators	nations of interest,	Men In India –	
		primarily the SAARC	2014	
		Nations, BRICS	http://mospi.ni	
		Nations and major	c.in/publicatio	
		developed nations of	n/women-and-	
		the World. The	men-india-	
		Indicators discussed	2014	
		here are,		
		7.1 : Population and		
L				





Sex Ratio in few
selected
Countries;7.2 : Life
Expectancy of
Selected Countries at
Birth, at age 60;7.3 :
Marriage Indicators of
Selected
Countries;7.4 :
Fertility and related
Mortality Statistics for
Selected Countries
7.5 : Status of
Maternity Leave
Benefits of selected
Nations;7.6 : Sex-
wise Literacy Rates
of Youth & Adult and
Gender Parity
Index;7.7 : Enrolment
Ratios for various
sectors of







5.3. Persons	c.in/publicatio
Contesting and	n/women-and-
Elected in Various	men-india-
Lok Sabha Elections	2014
5.4. Women Voters	
Turnout for General	
Election – 2014	
5.5. Women	
participation in	
16thLok Sabha	
5.6. Participation of	
women in State	
Assemblies	
5.7. Women Judges	
in Supreme	
Court/High Courts	
5.8. Women in All	
India and Central	
Group A Services	
5.9. Women intake in	
various all India	
central Group B & C	





	services 5.10. Women representatives in Panchayati Raj Institutions (PRIs)		
16. Women and	Participation in	•	http://mospi.nic.in/sites/default/files/reports_and_public
Men in India –	decision-making	Statistics and	ation/cso_social_statices_division/women_men_india_2
2013:	plays an important	Programme	013_part1.pdf
Introduction	role in empowerment	Implementatio	
and Highlights	of women. This	n	
	chapter focuses on		
	following parameters:	http://mospi.ni	
	5.1: Representation	c.in/publicatio	
	of Women in the	n/women-and-	
	Central Council of	men-india-	
	Ministers;5.2:	2013	
	Number of Electors		
	and Percentage		
	Voting in Various		
	General		
	Elections;5.3:		





Number of Persons
Contesting and
Elected in Various
Lok Sabha
Elections;5.4: State-
wise Turnout of
Women Voters for
General Election –
2014;5.5: State-wise
Women participation
in 16th Lok
Sabha;5.6:
Participation of
women in State
Assemblies
5.7: Women Judges
in Supreme
Court/High Courts;
5.8: Women in All
India and Central
Group 'A' Services;
5.9: Status of





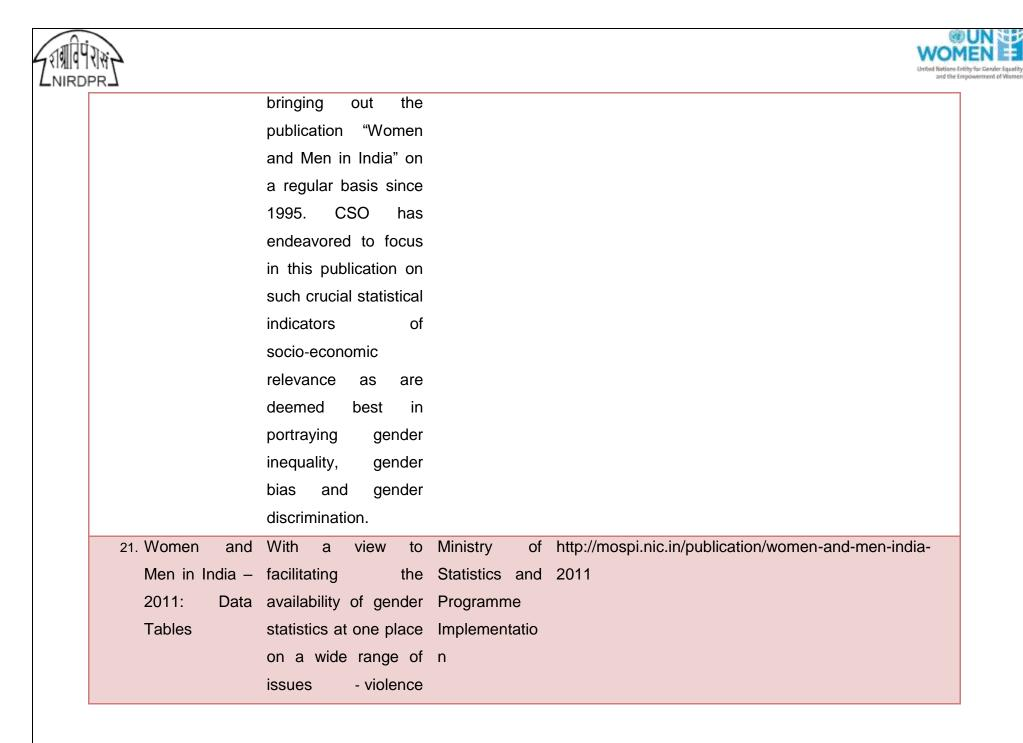
JPR <b>_</b>	
representation of	
women in Panchayati	
Raj Institutions (PRIs)	
17. Women and The Fifteenth edition	Ministry of http://mospi.nic.in/publication/women-and-men-india-
Men in India – of the publication,	Statistics and 2013
2013: "Women and Men in	Programme
Data Tables India" provides	Implementatio
gender statistics on a	n
wide range of issues-	http://mospi.ni
violence against	c.in/publicatio
women, economic	n/women-and-
empowerment,	men-india-
leadership and	2013
participation, health,	
education and human	
rights. This document	
contains all the data	
and tables pertaining	
to the report.	
18. Women and The Fourteenth	Ministry of http://mospi.nic.in/sites/default/files/reports_and_public
Men in India – edition of the	Statistics and ation/cso_social_statices_division/women_men_2012_
2012: publication, "Women	Programme 31oct12.pdf

	रासंने निय			WOR Linked Butiese B and the E	Intervention of Warren
Γ	Introduction	and Men in India"	Implementatio		
	and Highlights	provides gender	n		
		statistics on a wide			
		range of issues-	http://mospi.ni		
		violence against	c.in/publicatio		
		women, economic	n/women-and-		
		empowerment,	men-india-		
		leadership and	2012		
		participation, health,			
		education and human			
		rights.			
	19. Women and	The Fourteenth	Ministry of	http://mospi.nic.in/publication/women-and-men-india-	
	Men in India –	edition of the	Statistics and	2012#	
	2012: Data	publication, "Women	Programme		
	Tables	and Men in India"	Implementatio		
		provides gender	n		
		statistics on a wide			
		range of issues-	http://mospi.ni		
		violence against	c.in/publicatio		
		women, economic	n/women-and-		
		empowerment,	men-india-		
		leadership and	2012#		





ς <sub>D</sub> ι	-R <b>-1</b>			
		participation, health,		
		education and human		
		rights. This document		
	contains all the data			
		and tables		
		corresponding to the		
		report.		
	20. Women and	With a view to	Ministry of	http://mospi.nic.in/sites/default/files/reports_and_public
	Men in India -	facilitating the	Statistics and	ation/cso_social_statices_division/women_men_2011_
	2011:	availability of gender	Programme	31oct11.pdf
	Introduction	statistics at one place	Implementatio	
	and Highlights	on a wide range of	n	
		issues - violence		
		against women,	http://mospi.ni	
		economic	c.in/publicatio	
		empowerment,	n/women-and-	
		leadership &	men-india-	
		participation, health,	2011	
		education and human		
		rights - the Central		
		Statistics Office		
		(CSO) has been		







against women,	
economic	http://mospi.ni
empowerment,	c.in/publicatio
leadership &	n/women-and-
participation, health,	men-india-
education and human	2011
rights - the Central	
Statistics Office	
(CSO) has been	
bringing out the	
publication "Women	
and Men in India" on	
a regular basis since	
1995. CSO has	
endeavored to focus	
in this publication on	
such crucial statistical	
indicators of	
socio-economic	
relevance as are	
deemed best in	
portraying gender	





inequality, gender bias and gender discrimination. This document contains all the data and tables relating to the report.